

## **BRITE PANEL RANGE**



## **ABOUT US**

LED UK is an International supplier of LED lighting and LED Screen technology. We specialise in complete energy efficient lighting solutions for both new and retrofit applications. We provide the highest quality LED based products by integrating premium components to ensure reliability and optimum performance.

Our service delivers a full bespoke package from site surveys, lighting design, the provision of leading edge screen technology and installation.

## **BRITE LED RANGE**

The Brite Range of LED modular lights provide over 30% more lumens per watt than a standard modular LED luminaire. The Brite Range can easily replace T5 and T8 conventional fittings with up to 60% energy savings. The range has a lifespan of over 50,000 hours and can return efficiency levels of 120lm/W. Like all of our products, the Brite is easy to install and is maintenance free.

This product is strictly SAA/GS/CB/CE/RoHS approved.

## BRITE

### LED PANEL RANGE

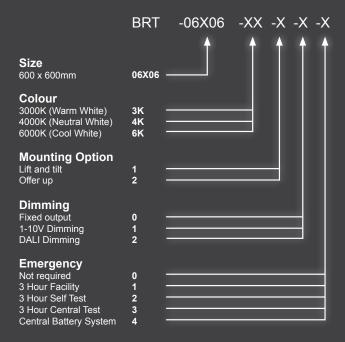



- Architectural appearance screwless smooth bezel
- High transmittant frosted lens
- Instant on no flicker
- Environmentally Friendly No mercury or lead enters the environment
- No RF and electronic magnetic interference
- Over 50,000 hours life span
- · Remote control gear
- 5 Year Warranty

The Brite 600 x 600mm LED panel light is an environmentally friendly LED solution made from injection moulded ABS. The diffuser is made from high efficiency PMMA which gives the luminaire optimum performance.

The Brite has a lifespan of over 50,000 hours and produces an efficacy of 100lm/W.

Brite		
Power	35.8 W	
Dimensions	595 x 595 x 52mm	
Weight	2.8 kg	
Installation	Recessed 24mm T-Grid Recessed Burgess Recessed Plasterboard	
Colour Rendering	Ra>80	
Voltage	85-265Vac 50/60Hz	
Exit Lumens (Im)	3591	
Efficiency	100.3 II/cW	





### **Example of Code:**

#### BRT-06X06-4K-1-0-0

Size: 600 x 600mm
Colour: 4000K
Mounting Option: Lift and tilt
Dimming: Fixed output
Emergency: Not required

## BRITE+

### LED PANEL RANGE




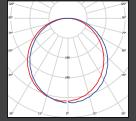
- No visible screws or fixings
- High transmission
- Backlit for optimum efficiency
- Instant-on, no flicker
- Environmentally friendly
- · Excellent heat dissipation
- Good EMC properties
- Over 50,000 hours life span
- 5 Year Warranty

The Brite+ panel range are elegantly designed using a LED backlit approach. The luminaire incorporates a highly transmissive opal diffuser allowing for a soft lighting effect with minimal shadowing as opposed to a CAT 2 style louvre.

The body of the Brite+ is constructed from injection moulded ABS which gives the luminaire strength whilst being extremely lightweight. The highly efficiency PMMA diffuser gives an even opal appearance with the LEDs mounted only 40mm away, this allows the Brite+ to have a lower void clearance than most other modular luminaires.

Brite Plus				
Power	14.5 W	28.9 W	28.9 W	58.3 W
Dimensions	295 x 295 x 42mm	1195 x 295 x 42mm	595 x 595 x 42mm	1195 x 595 x 42mm
Weight	1.5kg	2.7kg	2.5kg	3.7kg
Installation	Recessed 24mm T-Grid Recessed Burgess Recessed Plasterboard			
Colour Rendering	Ra>80			
Voltage	85-265Vac 50/60Hz			
Exit Lumens (lm)	1754	3525	3532	7042
Efficiency	121.0 II/cW	122.3 II/cW	122.3 II/cW	120.8 II/cW





### **Example of Code:**

#### BRP-06X06-4K-1-0-0

Size: 600 x 600mm
Colour: 4000K
Mounting Option: Lift and tilt
Dimming: Fixed output
Emergency: Not required

# BRITE HIGH OUTPUT

### LED PANEL RANGE

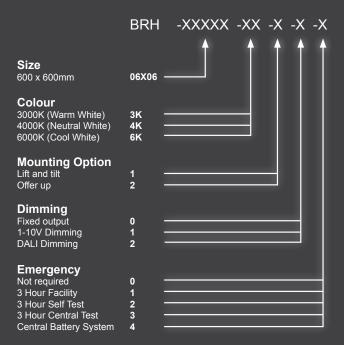


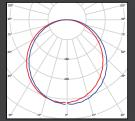
- No visible screws or fixings
- High transmission
- · Backlit for optimum efficiency
- Instant-on, no flicker
- Environmentally friendly
- · Excellent heat dissipation
- Good EMC properties
- Over 50,000 hours life span
- 5 Year Warranty

The Brite High Output panel is elegantly designed using a LED backlit approach. The luminaire incorporates a highly transmissive opal diffuser allowing for a soft lighting effect with minimal shadowing as opposed to a CAT 2 style louvre.

The body of the Brite+ is constructed from injection moulded ABS which gives the luminaire strength whilst being extremely lightweight. The Brite High Output has a lifespan of over 50,000 hours and produces an efficacy of 119lm/W.

Brite High Output		
Power	45 W	
Dimensions	595 x 595 x 52mm	
Weight	2.8kg	
Installation	Recessed 24mm T-Grid Recessed Burgess Recessed Plasterboard	
Colour Rendering	Ra>80	
Voltage	85-265Vac 50/60Hz	
Exit Lumens (Im)	5,403	
Efficiency	119.2 II/cW	





#### **Example of Code:**

#### BRH-06X06-4K-1-0-0

Size: 600 x 600mm
Colour: 4000K
Mounting Option: Lift and tilt
Dimming: Fixed output
Emergency: Not required

sales@led.uk www.led.uk

